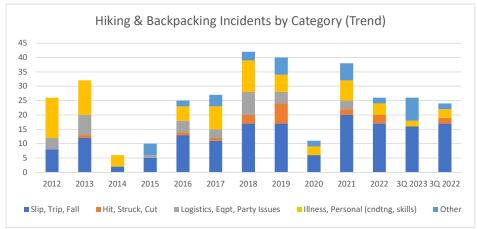
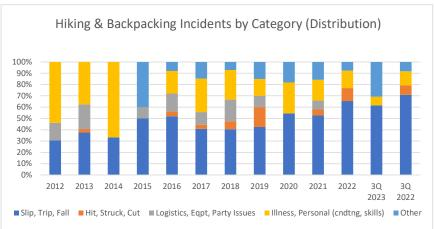
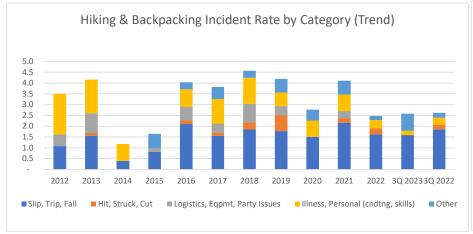
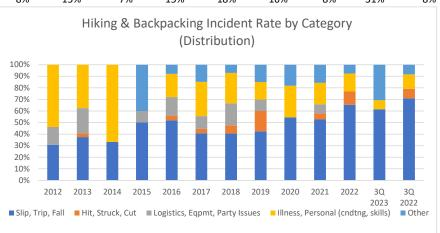
	2012	2013	2014	2015	2016	2017	2018	2019	2020	2021	2022	3Q 2023	3Q 2022
Slip, Trip, Fall	8	12	2	5	13	11	17	17	6	20	17	16	17
Hit, Struck, Cut	_	1			1	1	3	7		2	3		2
Logistics, Eqpt, Party Issues	4	7		1	4	3	8	4		3			
Illness, Personal (cndtng, skills)	14	12	4		5	8	11	6	3	7	4	2	3
Other				4	2	4	3	6	2	6	2	8	2
Total	26	32	6	10	25	27	42	40	11	38	26	26	24
Slip, Trip, Fall %	31%	38%	33%	50%	52%	41%	40%	43%	55%	53%	65%	62%	71%
Hit, Struck, Cut %	0%	3%	0%	0%	4%	4%	7%	18%	0%	5%	12%	0%	8%
Logistics, Equipment, Party Issues %	15%	22%	0%	10%	16%	11%	19%	10%	0%	8%	0%	0%	0%
Illness, Personal (condition, skills) %	54%	38%	67%	0%	20%	30%	26%	15%	27%	18%	15%	8%	13%



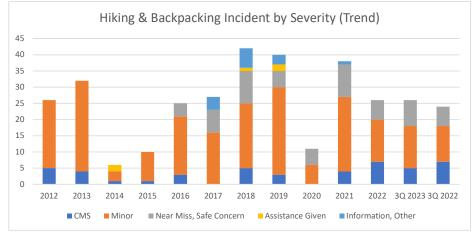


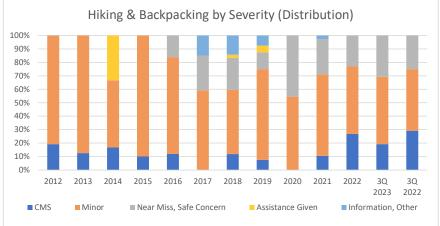
	2012	2013	2014	2015	2016	2017	2018	2019	2020	2021	2022	3Q 2023	3Q 2022
Slip, Trip, Fall	1.1	1.6	0.4	0.8	2.1	1.6	1.8	1.8	1.5	2.2	1.6	1.6	1.9
Hit, Struck, Cut	-	0.1	-	-	0.2	0.1	0.3	0.7	-	0.2	0.3	-	0.2
Logistics, Eqpmt, Party Issues	0.5	0.9	-	0.2	0.6	0.4	0.9	0.4	-	0.3	-	-	-
Illness, Personal (cndtng, skills)	1.9	1.6	0.8	-	0.8	1.1	1.2	0.6	0.8	0.8	0.4	0.2	0.3
Other	-	-	-	0.7	0.3	0.6	0.3	0.6	0.5	0.6	0.2	0.8	0.2
Total	3.5	4.2	1.2	1.6	4.0	3.8	4.6	4.2	2.8	4.1	2.5	2.6	2.6
Slip, Trip, Fall	31%	38%	33%	50%	52%	41%	40%	43%	55%	53%	65%	62%	71%
Hit, Struck, Cut	0%	3%	0%	0%	4%	4%	7%	18%	0%	5%	12%	0%	8%
Logistics, Eqpmt, Party Issues	15%	22%	0%	10%	16%	11%	19%	10%	0%	8%	0%	0%	0%
Illness, Personal (cndtng, skills)	54%	38%	67%	0%	20%	30%	26%	15%	27%	18%	15%	8%	13%
Other	0%	0%	0%	40%	8%	15%	7%	15%	18%	16%	8%	31%	8%





	2012	2013	2014	2015	2016	2017	2018	2019	2020	2021	2022	3Q 2023	3Q 2022
CMS	5	4	1	1	3	0	5	3	0	4	7	5	7
Minor	21	28	3	9	18	16	20	27	6	23	13	13	11
Near Miss, Safe Concern	0	0	0	0	4	7	10	5	5	10	6	8	6
Assistance Given	0	0	2	0	0	0	1	2	0	0	0	0	0
Information, Other	0	0	0	0	0	4	6	3	0	1	0	0	0
Total	26	32	6	10	25	27	42	40	11	38	26	26	24
CMS %	19%	13%	17%	10%	12%	0%	12%	8%	0%	11%	27%	19%	29%
Minor %	81%	88%	50%	90%	72%	59%	48%	68%	55%	61%	50%	50%	46%
Near Miss, Safe Concern %	0%	0%	0%	0%	16%	26%	24%	13%	45%	26%	23%	31%	25%
Assistance Given %	0%	0%	33%	0%	0%	0%	2%	5%	0%	0%	0%	0%	0%
Information, Other %	0%	0%	0%	0%	0%	15%	14%	8%	0%	3%	0%	0%	0%





	2012	2013	2014	2015	2016	2017	2018	2019	2020	2021	2022	3Q 2023	3Q 2022
CMS	0.7	0.5	0.2	0.2	0.5	-	0.5	0.3	-	0.4	0.7	0.5	0.8
Minor	2.8	3.6	0.6	1.5	2.9	2.3	2.2	2.8	1.5	2.5	1.2	1.3	1.3
Near Miss, Safe Concern	-	-	-	-	0.6	1.0	1.1	0.5	1.3	1.1	0.6	0.8	0.7
Assistance Given	-	-	0.4	-	-	-	0.1	0.2	-	-	-	-	-
Information, Other	-	-	-	-	-	0.6	0.7	0.3	-		-	-	-
Total	3.5	4.2	1.2	1.6	4.0	3.8	4.6	4.2	2.8	4.1	2.5	2.6	2.7
CMS	19%	13%	17%	10%	12%	0%	12%	8%	0%	11%	27%	19%	28%
Minor	81%	88%	50%	90%	72%	59%	48%	68%	55%	61%	50%	50%	48%
Near Miss, Safe Concern	0%	0%	0%	0%	16%	26%	24%	13%	45%	26%	23%	31%	24%
Assistance Given	0%	0%	33%	0%	0%	0%	2%	5%	0%	0%	0%	0%	0%
Information, Other	0%	0%	0%	0%	0%	15%	14%	8%	0%	0%	0%	0%	0%

